### **PRODUCT DATA SHEET**






# LEAP<sup>®</sup> CONBOX<sup>®</sup>

Analysis and Design of Post-Tensioned and Cast-in-Place Reinforced Concrete Bridges

LEAP® CONBOX® is an analysis and design application for post-tensioned and cast-in-place reinforced concrete box girder, T-beam, and slab bridges constructed on falsework. The program accommodates an expanded array of column shapes and span hinges, in conformance with industry standards, codes, and specifications. Part of the LEAP Bridge Enterprise system, LEAP CONBOX runs fully integrated with LEAP® GEOMATH®, LEAP® CONSPAN®, and LEAP® RC-PIER®.

| Anna A (11 Anna 201 ) permite  | ternes III a | exerci   Ramen                            | ann.] 🖪 Santana 🛛     | 1.000  |
|--|--------------|---|-----------------------|--|
| w ine letter   W havenuter   W in  | (mast   22   | 1 II                                      | a Spectrum _          | C Borber   |
| The second secon |              |   | 11 M Labor Shares     | to the local data and the local  |
| Patrix Lowers - Sector Streetwire - Box  |              |   |                       |  |
| Last Test Berger Destrution  |              |   |                       |  |
| deviation deviations   |              | 10000                                     |                       |  |
| at he i man i maniful at he he he  |              |   |                       |  |
| Paraget 2040   | 4.41.4       | and page 10.00                            |                       |  |
| Period Researcy - Design measuring - Sta   |              | a unt hang linterers                      | n failers             |  |
|  |              | free                                      | A COLUMN A COLUMN     | and loads  |
|  |              | No. of Concession, Name                   | 100.0                 |  |
| party in the second sec |              | of the trades.                            | Lastage Area          | Margh Parise   |
| No. N.J Marcela Reservant Statute  |              | House second by                           |                       |  |
| Contraction of the second  |              | P Gals                                    | 20 300                | A, Ber 1   |
|  |              | * Vieloceto                               |                       | 6, 1mm   |
|  |              | - that die 1 and a final                  |                       | -  |
| (*) Retory Protocol 1 5 1958 descented bis   |              | 10010000                                  |                       | Vanishing Propagation of the Owner, which the Owner, whic |
| Sudges Development Batting Larral (days) 8-1   |              | Planters - Pland                          |                       | Francisco Locali.  |
| Hy of - money spectator have been - for to   |              | Patrice R-G                               | 00                    | Taxa Jini  |
| PUL Lonation alleri andressi   |              | Territor Fills - unitate Editority's Fill |                       |  |
| oral States States States  |              | Testing Pro                               | te untrate an         | and state in the   |
| Proppose 1.75 18.00 8.00 881-84  |              | ** Freeman Factor                         | The Parameter Surface | 1.00   |
| Receipt 0.00 1.00 0.00 00.00   | 212          | W tow behave                              | Winstead              | C hiller   |
| 21.111 1.11 1.11 1.11 1.11   | 2.55         | Mart 9781                                 | These Diffe           | 100  |
| Mai,040 40.80 8.77 8.00 47.08  | 8.54         | 181ar 3 181                               | then DAM              |  |
| Mar. 44. 1 41. 10 41. 10 41. 10 41. 10 41. 10 41.  | 1.44         |   |                       |  |

Rapidly compute load rating following AASHTO, CHBDC, and IRC codes.



Model superstructure using one easy layout and properties tab.



Drag and drop loads to define structure loads and load combinations for analysis.

#### Integrated BrIM Solution Accelerates Concrete Bridge Design

LEAP CONBOX is a module of the industry-leading concrete bridge design solution LEAP Bridge Enterprise. With this comprehensive system, bridge professionals are able to design the bridge in a whole-structure context, using a single, integrated application. Users enjoy synchronous access to bridge data and functionality – geometry, substructure, and superstructure analysis, design, and load rating.

#### **Design-to-Spec Ensures Code Compliance**

LEAP CONBOX supports an array of international bridge design codes to ensure compliance with mandated practices:

- American Association of State and Highway Transportation Officials (AASHTO) specifications:
- » AASHTO Standard (LFD: Load Factor Design)
- » AASHTO LRFD (Load Resistance Factor Design)
- » AASHTO LFR (Load Factor Rating)
- » AASHTO LRFR (Load & Resistance Factor Rating)
- Canadian Highway Bridge Design Code (CHBDC) specifications
- Indian Road Congress (IRC) bridge design specifications

#### Intelligent Interface Streamlines Design Process

Users can rapidly develop a box girder, T-beam, or slab bridge using LEAP CONBOX's streamlined interface. The application supports the full array of bridge layout information: alignments, span lengths, and cross-sections; pier, hinge, and abutment locations; and superstructure-to-substructure connectivity.

### **Advanced Design Capabilities Deliver Power**

LEAP CONBOX offers powerful superstructure cross-section modeling. Cross-section features include transformed section properties, linear or parabolic variations along the length of the bridge (for web transitions and flange thickening), and vertical or sloped exterior webs. The program automatically creates the fillets between the flange and web junction. For substructures, users can select from a range of column shapes, specify linear or parabolic column variations, and even develop custom pier properties. The number of columns is unlimited. Piers can be drop-cap or integral-monolithic.

#### Automatic Calculations Improve Reinforcement Design

LEAP CONBOX's extensive modeling and analytical capabilities enable users to obtain Inventory and Operating ratings for bridges being designed, or model existing bridges to calculate bridge ratings.

#### **Post-Tensioning Capabilities Enhance Analysis**

LEAP CONBOX allows for linear and parabolic tendon layout. Users can define friction and wobble coefficients and input the anchor sets. Post-tensioning jacking force can be entered manually or calculated as a percentage of the ultimate stress. The program computes tendon elongation and additional losses caused by horizontal curvature.

#### Load Specification and Analysis Provide Comprehensive Results

LEAP CONBOX users can specify uniform temperature loads, temperature gradients, superimposed dead loads (FWS), and pedestrian loads. Additionally, LEAP CONBOX can compute the self-weight of the structure and the loads due to crash barriers and pedestrian railings. Moving live loads consist of AASHTO, CHBDC, or IRC type vehicles and Cooper E-80 train loads. Users can also define a custom vehicle load and concentrated or distributed custom loads.

# 3D Enhances Structural Analysis and Model Generation

LEAP CONBOX features 3D geometry with 2D plane frame FEM analysis. Users can define any desired checkpoints in addition to the automatically generated Points of Interest (POIs). Users can also define piers, hinges, abutment locations, and pier support conditions at the bottom of columns. Alignment information comprises tangent, horizontal curves, and spirals. LEAP CONBOX models semi-monolithic connections between the superstructure and substructure using coupling and stiffness coefficients.

#### **System Requirements**

Software Microsoft .NET Framework 3.5 or higher

Processor 1 GHz 32-bit (x86) or higher

**Operating System** Microsoft - Windows 7, Windows XP

Memory Minimum of 512 MB, but more is recommended

**Disk Space** 200 MB

### **Find out about Bentley** at: www.bentley.com

**Contact Bentley** 1-800-BENTLEY (1-800-236-8539) Outside the US +1 610-458-5000

**Global Office Listings** www.bentley.com/contact

#### **Advanced Analysis Capabilities Deliver Quality Results**

LEAP CONBOX computes ultimate moment based on the strain compatibility method. The capacity-demand ratio and safety factor are reported at each checkpoint for stresses, ultimate moment, and shear strength. The program checks top and bottom flange stresses, and calculates shear and moment reinforcement. LEAP CONBOX also calculates the level of post-tensioning force that is required to satisfy stress and the minimum concrete compressive strength. Shear and moment calculations are generated automatically.

#### **Support for Codes Automates Multiple Methods**

Users choose between AASHTO Standard or LRFD, CHBDC, or IRC codes and specifications. LEAP CONBOX also provides conformance with Caltrans Amendments. The application computes post-tensioning losses according to lump sum

# LEAP CONBOX At-A-Glance

#### Ease of Use

- Intelligent graphical user interface
- U.S. customary and metric (SI) units
- · Tabular and dialog input
- · Graphical feedback of data input
- Customizable libraries
- · Text and graphical report formats
- · Export graphics to DGN and DXF formats

#### **Structural Analysis Engine**

- Time-dependent analysis engine (AASHTO and CHBDC)
- 3D analysis and plane frame model
- Roller/pin, fix, and spring supports
- 3D bridge geometry description
- Parametric and relational box girder cross section
- Nonlinear parametric cross-section variation
- Optional transformed rebar properties for stiffness
- 3D substructure description (columns and pier caps)

- Column cross-section variation through height
- Parametric and relational post-tensioning layout
- PT tendon assignment by girder
- Horizontal curve

## **Structural Analysis Options**

- Single-girder or whole-width analysis Prestress loss calculation by
- code equation
- Prestress loss calculation by time-dependent specs (LFD and LRFD; CHBDC)
- Thermal load analysis
- · Calculation of live load distribution factors (LFD and LRFD; CHBDC)
- Calculation of impact factors
- · Live loading and load combinations

#### **Design and Code Checking**

AASHTO Standard

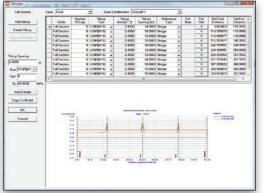
- Libraries and Referencing Live load vehicles Rebar
  - Tendons
  - Substructure definitions

#### Support for **Industry Formats**

#### • DGN and DXF file formats

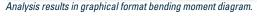
• XML and LandXML-compliant file formats

#### For more information, visit: www.bentlev.com/LEAP



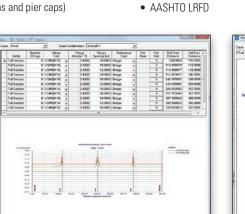
• Losd Fype: Load Name Response Type Tanposo Item C Tank + [PL 90 - Hull Span + Hicking Spane + Hicking Sp nt - Box G 4,200.0 2,000.0 1 400.0 0.00 -1,400.0 4 200 0 5,600.00

Auto-design for shear.



© 2011 Bentley Systems, Incorporated. Bentley, the "B" Bentley logo, LEAP CONBOX, LEAP CONSPAN, LEAP GEOMATH, LEAP RC-PIER are either registered or unregistered trademarks or service marks of Bentley Systems, Incorporated or one of its direct or indirect wholly owned subsidiaries. Other brands and product names are trademarks of their respective owners. BAA019030-1/0001





method, AASHTO specification equations, or IRC equations. Support for AASHTO and CHBDC specifications also includes time-dependent loss modeling.

#### Automatic Load Rating Calculations (AASHTO)

LEAP CONBOX's extensive modeling and analytical capabilities enable users to obtain Inventory and Operating ratings for the bridges they design, or model existing bridges to calculate bridge ratings.

#### Flexible Reporting Enhances Project Delivery

LEAP CONBOX provides text and graphical reports that are viewable onscreen, printed, or exported to spreadsheets and multiple file formats, including DGN and DXF. Users can select from a wide array of reports on all aspects of analysis and design results including loads, stress checks, design forces, prestress losses, detailed design calculations, and much more.

• U.S. State: California

AASHTO LFR and LRFR

load-rating checks

Rebar layout design

Shear stirrup

layout design

• CHBDC

IRC